Build your own Labor and Delivery Suite.

RealMom Full body female simulator Vaginal Delivery 1021404 Full-term baby + + Instructor Tablet Patient Display Monitor C-Celia Open abdomen simulator and uterus Fetal Extraction 1021386 + 1 large baby and 1 set of twin babies + Supports thousands of deliveries C-Section Skills Abdominal and uterine incision repair simulator 1021392 Pregnant abdomen and uterus +Flaccid abdomen and empty uterus ++ 50 abdominal and 50 uterine inserts with amniotic sacs **C-Section Delivery** Pregnant abdomen simulator with pressurized 1021391 bleeding & lubrication system + 5 loadable uteri + 13 abdominal inserts + 1 large baby and 1 set of twin babies Open abdomen simulator with pressurized bleeding Postpartum Hemorrhage 1021387 & lubrication 2 multi-use uteri Open abdomen simulator with pressurized bleeding Emergency Hysterectomy 1021389 & lubrication Uterus, bladder, ureters and detailed representations of uterine arteries

Available Replacement Parts

Uterine incision inserts for C-Section trainer	
1021393	
 Abdominal inserts and repair inserts 	
(each enables two incisions and two repairs)	
1021394	

Emergency hysterectomy replaceable uteri
1021390
Replaceable abdominal insert and pregnant uterus
1021396



LABOR AND DELIVERY SUITE




The World's Only Complete Labor and Delivery Suite

Introducing the first-ever, integrated solution for labor and delivery training, featuring a complete suite of fully operable, hands-in-the-body simulators for delivery, C-Section and emergency obstetric procedures.



3B Scientific GmbH • Rudorffweg 8 • 21031 Hamburg • Germany • **3bscientific.com Phone:** +49 40 73966-0 • **Fax:** +49 40 73966-100 • **E-mail:** info@3bscientific.com 3bscientific.com

Operative Experience



The Labor and Delivery Suite from Operative Experience.

Finally, a complete and integrated training solution for the entire labor and delivery continuum of care.

Say goodbye to the old, unreliable plastic manikin technology and discover what real, handsin-the-body simulation looks like. OEI simulators are fully operable and feature incredibly accurate and tactile anatomy, realistic blood and fluids, and are uniquely designed to provide learners with a high-adrenaline, real-world operative experience.

And, with OEI, there's no complicated programming or setups and no simulator down time – because our products simply work.

RealMom™

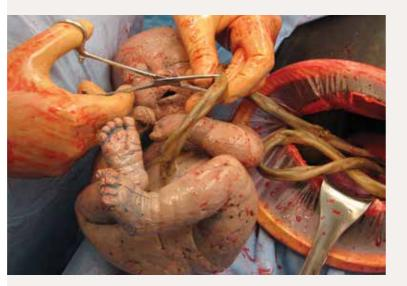


Vaginal Delivery

The world's most natural and realistic vaginal delivery simulator.

- + Natural delivery with active, soft tissue birth canal
- + Realistic, soft tissue and accurate internal anatomy
- + Full-body female simulator and full-term baby with unsurpassed realism and lifelike appearance
- + Provides a full-range of delivery procedures including forceps and vacuum assist
- + Postpartum hemorrhage control
- + Instructor control of dilation and delivery progression
- Physiological presentation and control of maternal and fetal heart rate, fetal heart tones and contractions, pulses, blood pressure and SPO₂

C-Celia[™]

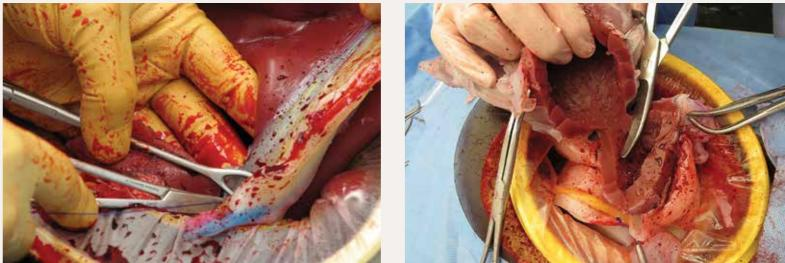


C-Section

A complete C-Section delivery training system available as a full suite or in custom configurations designed to meet your learning needs.

- Fetal Extraction Simulator open, post C-Section abdomen enabling difficult delivery maneuvers including forceps and suction assist
- C-Section Skills Trainer abdominal and incision repair simulator with pregnant abdomen and uterus for incision practice and tissue repair
- + Emergency C-Section Delivery Simulator pregnant abdomen simulator enabling full transverse or vertical emergency C-Section through abdominal wall and uterus with baby, placenta, and pressurized lubrication

system with simulated amniotic fluid



Postpartum Hemorrhage

Open abdomen simulator for practicing hemorrhage control techniques.

- Postpartum hemorrhage control trainer with integrated pressurized bleeding and lubrication for repair of complex lacerations and uterine artery injuries
- + Open abdomen with empty, durable, multi-use uterus enables scores of procedures before uterus placement
- Supports hemorrhage control techniques including Bakri Balloon, B-Lynch suture, Hayman suture and O'Leary Stitch

Emergency Hysterectomy

Training for postpartum and caesarean hysterectomy procedures including hemorrhage control and fully-operable removal of the uterus.

- Open abdomen with bleeding and integrated lubrication includes durable, flaccid, abdominal wall insert, attachable, partially contracted uterus
- + Model contains a uterus, bladder, ureters and detailed representations of uterine arteries